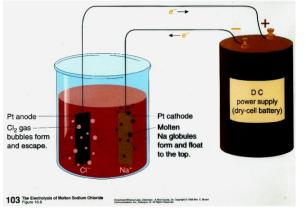


### Introduction to electrolysis

Electrolysis is the process of electrically inducing chemical changes in a conducting melt or solution eg splitting an ionic compound into the metal and non-metal.



- SUMMARY OF COMMON ELECTRICAL CONDUCTORS and what makes up the circuit?
  - These materials carry an electric current via freely moving electrically charged particles, when a potential difference (voltage!) is applied across them, and they include:
  - All metals (molten or solid) and the nonmetal carbon (graphite).
- This conduction involves the movement of free or delocalised electrons (e<sup>-</sup> charged particles) and does not involve any chemical change.

Any molten or dissolved material in which the liquid contains free moving ions is called the electrolye. Compounds that dissociate to a large extent (70 to 99%) into ions when dissolved in water are classified as strong electrolytes. Compounds that dissociate to a small extent are termed weak electrolytes.

• Ions are charged particles eg Na<sup>+</sup> sodium ion, or Cl<sup>-</sup> chloride ion, and their movement or flow constitutes an electric current, because a current is moving charged particles.

- What does the complete electrical circuit consist of?
- There are two ion currents in the electrolyte flowing in opposite directions
  - positive cations eg Na<sup>+</sup> attracted to the negative cathode electrode,
  - and negative anions eg Cl<sup>-</sup> attracted to the positive anode electrode,
  - remember no electrons, they flow in metal wires or carbon (graphite)!
  - The circuit of 'charge flow' is completed by the electrons moving around the external circuit eg copper wire, metal or graphite electrode, from the positive to the negative electrode
  - The molten or dissolved materials are usually acids, alkalis or salts and their electrical conduction is usually accompanied by chemical changes eg decomposition.





• The chemical changes occur at the **electrodes** which connect the electrolyte liquid containing ions with the external **d.c. electrical supply**.

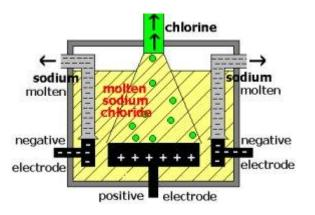
If the current is switched off, the electrolysis process stops.

Liquids that conduct must contain freely moving ions to carry the current and complete the circuit.

- You can't do electrolysis with an ionic solid!, the ions are too tightly held by chemical bonds and can't flow from their ordered situation!
- When an ionically bonded substances are melted or dissolved in water the ions are free to move about.
  - However some covalent substances dissolve in water and form ions.
  - eg hydrogen chloride HCl, dissolves in water to form 'ionic' hydrochloric acid H<sup>+</sup>Cl<sup>-</sup><sub>(aq)</sub>
- The solution or melt of ions is called the **electrolyte** which forms part of the circuit. The circuit is completed by eg the external copper wiring and the (usually) inert electrodes like graphite (form of carbon) or platinum AND electrolysis can only happen when the current is switched on and the circuit complete.

#### • ELECTROLYSIS SPLITS a COMPOUND:

- When substances which are made of ions are dissolved in water, or melted material, they can be broken down (decomposed) into simpler substances by passing an electric current through them.
- This process is called electrolysis.
- Since it requires an 'input' of energy, it is an endothermic process.
- During electrolysis in the electrolyte (solution or melt of free moving ions) ...
  - $_{\odot}\,$  positive metal or hydrogen ions move to the negative electrode (cations attracted to cathode), eg in the diagram, sodium ions Na^+ , move to the -ve electrode,



- and negatively charged ions move to the positive electrode (anions attracted to anode), eg in the diagram, chloride ions Cl<sup>-</sup>, move to the +ve electrode.
- During electrolysis, gases may be given off, or metals dissolve or are deposited at the electrodes.

 Metals and hydrogen are formed at the negative electrode from

1QCSE-ALEVE

one stop shop for all your problems

positive ions by electron gain (reduction), eg in molten sodium chloride

- sodium ions change to silvery grey liquid sodium, Na<sup>+</sup> + e<sup>-</sup> ==> Na

- and non-metals eg oxygen, chlorine, bromine etc. are formed from negative ions changing on the positive electrode by electron loss (oxidation), eg in molten sodium chloride
  - chloride ions change to green chlorine gas, 2Cl<sup>-</sup> -2e<sup>-</sup> ==> Cl<sub>2</sub>.
- In a chemical reaction, if an oxidation occurs, a reduction must also occur too (and vice versa) so these reactions 'overall' are called **redox changes**.
  - You need to be able to complete and balance electrode equations or recognise them and derive an overall equation for the electrolysis.

#### **ELECTROLYSIS OF MOLTEN COMPOUNDS**

#### Electrolysis of Molten Lead (II) bromide.

Electrolyte: Molten lead (II) bromide. PbBr2 Electrode: carbon ( inert ) Ions present:  $Pb^{2+} + 2Br^{1-}$ 

Reaction at cathode (negative electrode)

Lead ions + 2 electrons ------ $\rightarrow$  Lead atoms.

 $Pb^{2+} + 2e$  ------> Pb

Molten lead will collect at the bottom near cathode.

Reaction at anode (negative electrode)

Bromide ions ------  $\rightarrow$  bromine gas + 2 electrons

 $2Br^{1-}$  ------  $Br_2$  + 2e

Bromine gas will be discharged at anode as a reddish brown gas.

The over all reaction:

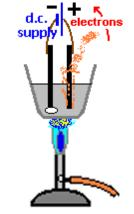
www.igcse.at.ua

Lead Bromide-----→ Molten lead + Bromine gas

 $PbBr_{2}(l) \quad ----- \rightarrow \quad Pb(l) \quad + \quad Br_{2}(g)$ 



1QCSE-ALEVEL

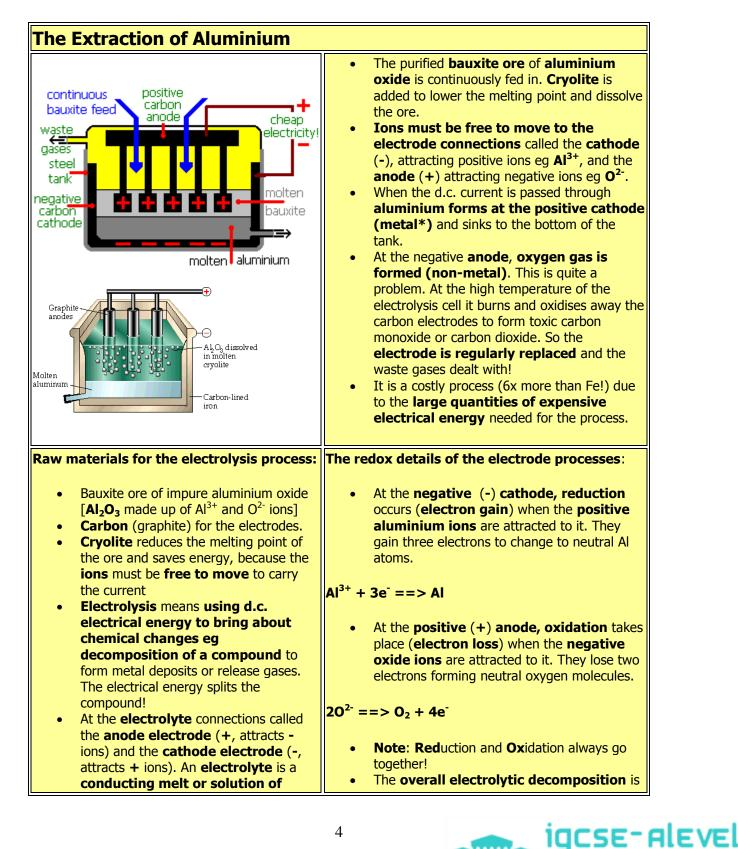






#### **Electrolysis of Molten Bauxite**

Electrolyte: Molten Aluminum oxide ( $Al_2O_3$ ) Electrodes: Carbon  $Al^{3+}$  &  $O^{2-}$ Ions present:



www.igcse.at.ua



one stop shop for all your problems

Reaction at cathode (negative electrode)

Aluminum ions + 3 electrons ------ Molten Aluminum

Molten aluminum will collect at the bottom near cathode.

Reaction at anode (negative electrode)

Oxide ions ------  $\rightarrow$  oxygen gas + 12 electrons

Oxygen gas will be discharged at anode.

The over all reaction:

Aluminum oxide ------  $\rightarrow$  Molten Aluminum + oxygen gas

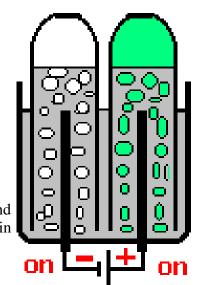
 $4Al_2O_3(l) \rightarrow 4Al(l) + 6O_2(g)$ 

#### **ELECTROLYSIS OF SOLUTIONS**

#### **Electrolysis of Brine**

Electrolyte: Electrodes: Ions present: Aqueous Sodium chloride NaCl Carbon / Copper H<sup>+</sup>, OH<sup>-</sup>, Na<sup>+</sup>, Cl<sup>-</sup>.

**Sodium chloride solution** gives equal volumes of hydrogen gas (-) and green chlorine gas (+) with sodium hydroxide left in solution. However in dilute solution, oxygen gas as well as chlorine gas is produced.







#### 5





Reaction at cathode (negative electrode)

Hydrogen ions + 2e ------ Hydrogen gas.

Hydrogen gas liberated at cathode.

Reaction at anode (positive electrode)

 $2Cl^{-}(aq) \longrightarrow Cl_{2} + 2e$ 

Chlorine gas liberated at anode.

Over all reaction

Sodium chloride + Water ---> Hydrogen gas + Chlorine gas + Sodium hydroxide 2NaCl(aq) + H<sub>2</sub>O (l) ------> H<sub>2</sub>(g) + Cl<sub>2</sub>(g) + NaOH (aq).

#### **Electrolysis of Concentrated HCl**

Electrolyte:Aqueous Hydrochloric acid HClElectrodes:Carbon / CopperIons present: $H^+$ ,  $OH^-$ ,  $Cl^-$ .

Reaction at cathode (negative electrode)

Hydrogen gas liberated at cathode.

Reaction at anode (positive electrode)

 $2\text{Cl}^{-}(\text{aq}) \longrightarrow \text{Cl}_{2} + 2\text{e}$ 



www.igcse.at.ua



HOFMANN

hydrogen

00

0

00 00

•

 VOLTAMETER

sulfuric

acid

platinum electrodes

battery dc supply

- taps

Chlorine gas liberated at anode.

Over all reaction

Hydrochloric acid ------  $\rightarrow$  Hydrogen gas + Chlorine gas

2HCl(aq)  $\rightarrow$  H<sub>2</sub>(g) + Cl<sub>2</sub>(g)

#### **Electrolysis of dilute sulphuric acid**

Reaction at cathode (negative electrode)

Hydrogen ions + 2e ------ Hydrogen gas.

Hydrogen gas liberated at cathode.

Reaction at anode (positive electrode)

Hydroxide ions------ $\rightarrow$  Oxygen gas + water + 4 electrons

4OH<sup>-</sup> (aq) ------  $\Theta_2(g) + 2H_2O(l) + 4e$ -

Oxygen gas liberated at anode

Over all reaction

 $2H_2O(l) \longrightarrow 2H_2(g) + O_2(g)$ 

#### **Electrolysis of copper (II) sulphate solution using copper electrodes.**

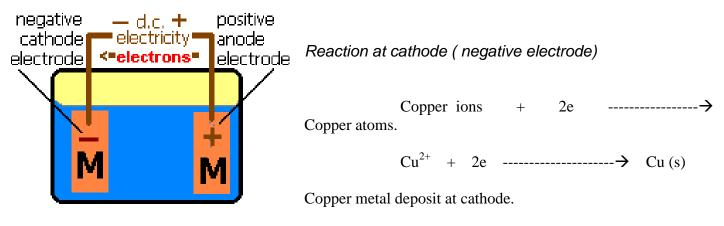
Electrolyte:Aqueous Copper sulphate solution (CuSO4)Electrodes:Copper metalIons present: $H^+$ ,  $OH^-$ ,  $Cu^{2+}$ ,  $SO_4^{2-}$ . Copper





one stop shop for all your problems

**Copper(II)** sulphate with copper electrodes, the copper deposits at cathode and the copper dissolves from anode. The blue colour of the  $Cu^{2+}$  ions stays constant because Cu deposited = Cu dissolved. Both involve a 2 electron transfer so it means mass of Cu deposited = mass of Cu dissolving.



Reaction at anode (positive electrode)

Copper atoms from anode  $\rightarrow$  Copper ions in the solution +2e

 $Cu(s) \longrightarrow Cu^{2+}(aq) + 2e$ 

Copper metal of anode will dissolve and added in electrolyte.

This method is used to refine copper.

#### **Electrolysis of copper (II) sulphate solution using graphite electrodes.**

| Electrolyte:  | Aqueous Copper sulphate solution CuSO <sub>4</sub> |
|---------------|--|
| Electrodes:   | Graphite   |
| Ions present: | $H^+$ , $OH^-$ , $Cu^{2+}$ , $SO_4^{2-}$ .         |

Reaction at cathode (negative electrode)

Copper atom deposit on cathode.

Reaction at anode (positive electrode)

Hydroxyl ions ------  $\rightarrow$  Oxygen gas + Water + 4 electrons

 $4OH^{-}(aq) \longrightarrow O_{2}(g) + 2H_{2}O(l) + 4e$ 

Oxygen gas is liberated at anode.





#### **ELECTROLYSIS OF SOLUTIONS USING INERT ELECTRODES**

| ELECTROLYTE                      | IONS IN<br>SOLUTIONS          | PRODUCT<br>AT (-)<br>CATHODE | PRODUCT AT<br>(+) ANODE |
|----------------------------------|-------------------------------|------------------------------|-------------------------|
| <b>Concentrated HCl</b>          | $H^+(aq)$ $Cl^-(aq)$          | Hydrogen gas                 | Chlorine gas            |
| Concentrated<br>NaCl solution    | $Na^+(aq)$ $Cl^-(aq)$         | Hydrogen gas from water      | Chlorine gas            |
| Dilute Sulphuric<br>Acid         | $H^+(aq) = SO_4^{2-}(aq)$     | Hydrogen gas                 | Oxygen gas from water   |
| Copper (II)<br>Sulphate Solution | $Cu^{2+}(aq) = SO_4^{2-}(aq)$ | Copper metal                 | Oxygen gas from water   |

#### **ELECTRODE PRODUCTS FROM DIFFERENT IONS IN AQUEOUS SOLUTION (USING INERT ELECTRODE)**

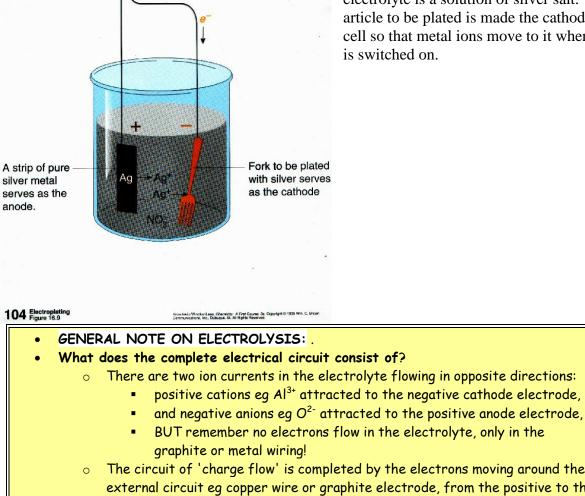
| CATION  | PRODUCT AT CATHODE                             | ANION  | PRODUCT AT ANODE                       |
|---|--|--|--|
| $ \begin{array}{c} {\rm K}^{+} \\ {\rm Na}^{+} \\ {\rm Ca}^{2+} \\ {\rm Mg}^{2+} \\ {\rm Al}^{3+} \end{array} $ | Hydrogen gas from water                        | CI <sup>T</sup><br>Br <sup>T</sup><br>I <sup>T</sup> | Chlorine<br>Bromine<br>Iodine          |
| $Ni^{2+}$ $Pb^{2+}$ $H+$ $Cu^{2+}$ $Ag^{+}$   | Nickel<br>Lead<br>Hydrogen<br>Copper<br>Silver | SO4 <sup>2-</sup><br>NO3 <sup>-</sup>                | Oxygen from water<br>Oxygen from water |





#### ELECTROPLATING

The coating of a metal object with another metal object is called Electroplating. It is carried out in a cell called plating bath. It contains an electrolyte. For silver plating electrolyte is a solution of silver salt. The article to be plated is made the cathode in the cell so that metal ions move to it when current is switched on.



DC

power supply

- The circuit of 'charge flow' is completed by the electrons moving around the external circuit eg copper wire or graphite electrode, from the positive to the negative electrode
- This e flow from +ve to -ve electrode perhaps doesn't make sense until you 0 look at the electrode reactions, electrons released at the +ve anode move round the external circuit to produce the electron rich negative cathode electrode.







Most reactive Volts\* magnesium ♣-2.35 4. Simple Cells or batteries

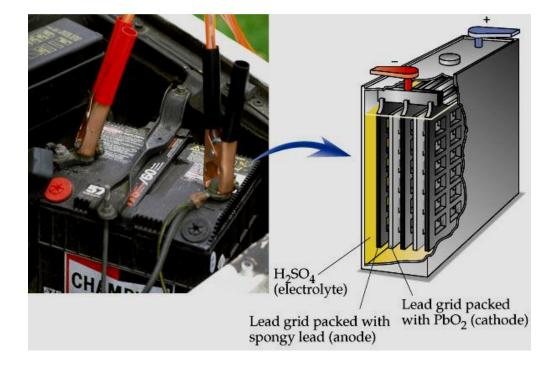
- In electrolysis, electrical energy is taken in (endothermic) to enforce the oxidation and reduction to produce the products.
- The chemistry of simple cells or batteries is in principle the opposite of electrolysis.
- (\* when used as an electrode and compared to hydrogen 0.00 V )
- A redox reaction occurs to produce products and energy is given out. It is exothermic, BUT the energy is released as electrical energy and the system shouldn't heat up.
  - A simple cell can be made by dipping two different pieces of metal (of different reactivity) into a solution of ions eq a salt or dilute acid.
  - The greater the difference in reactivity, the bigger the voltage produced. However • this is not a satisfactory 'battery' for producing even a small continuous current.
  - One of the first practical batteries is called the 'Daniel cell'.
    - It uses a half-cell of copper dipped in copper(II) sulphate,
    - and in electrical contact with a 2nd half-cell of zinc dipped in zinc sulphate 0 solution.
    - The zinc is the more reactive, and is the negative electrode, releasing electrons because
      - on it zinc atoms lose electrons to form zinc ions,  $Zn_{(s)} = Zn^{2+}(aq) +$ 2e<sup>-</sup>
    - The less reactive metal copper, is the positive electrode, and gains electrons 0 from the negative electrode through the external wire connection and here ..
      - the copper(II) ions are reduced to copper atoms,  $Cu^{2+}_{(aq)} + 2e^{-} ==>$ • Cu<sub>(s)</sub>
    - Overall the reactions is:  $Zn_{(s)} + CuSO_{4(aq)} + ZnSO_{4(aq)} + Cu_{(s)}$ 0
      - or ionically:  $Zn_{(s)} + Cu^{2+}_{(aq)} + Zn^{2+}_{(aq)} + Cu_{(s)}$
    - The overall reaction is therefore the same as displacement reaction, and it is 0 a redox reaction involving electron transfer and the movement of the electrons through the external wire to the bulb or voltmeter etc. forms the working electric current.
  - The cell voltage can be predicted by subtracting the less positive voltage from the more positive voltage:
    - eq a magnesium and copper cell will produce a voltage of (+0.34) (-2.35) = 2.69 Volts
    - $\circ$  or an iron and tin cell will only produce a voltage of (-0.15) (-0.45) = 0.30 Volts.
    - Note (i) the bigger the difference in reactivity, the bigger the cell voltage 0 produced and





one stop shop for all your problems

- (ii) the 'half-cell' voltages quoted in the diagram are measured against the  $H^{+}_{(aq)}/H_{2(q)}$  system which is given the standard potential of zero volts.
- Cells or batteries are useful and convenient portable sources of energy but they are expensive compared to what you pay for 'mains' electricity.



#### 5. Fuel Cells



#### • Hydrogen gas can be used as fuel.

- It burns with a pale blue flame in air reacting with oxygen to be oxidised to form water.
  - hydrogen + oxygen ==> water or 2H<sub>2(g)</sub> + O<sub>2(g)</sub> ==> 2H<sub>2</sub>O<sub>(l)</sub>
- It is a non-polluting clean fuel since the only combustion product is water.
- It would be ideal if it could be manufactured by electrolysis of water eg using solar cells.
- $_{\circ}$   $\,$  Hydrogen can be used to power fuel cells.
- It all sounds wonderful BUT, still technological problems to solve for large scale manufacture and distribution of 'clean' hydrogen gas or use in generating electricity AND its rather an inflammable explosive gas!
- Fuel cells are 'battery systems' in which two reactants can be continuously fed in. The consequent redox chemistry produces a working



# Igcse-Alevel



current.

- Hydrogen's potential use in fuel and energy applications includes powering vehicles, running turbines or fuel cells to produce electricity, and generating heat and electricity for buildings and very convenient for remote and compact situations like the space shuttle.
- When hydrogen is the fuel, the product of its oxidation is water, so this is potentially a clean non-polluting and non-greenhouse gas? fuel.
- Most fuel cells use hydrogen, but alcohols and hydrocarbons can be used.
- A fuel cell works like a battery but does not run down or need recharging as long as the 'fuel' supply is there.
- It will produce electricity and heat as long as fuel (hydrogen) is supplied.

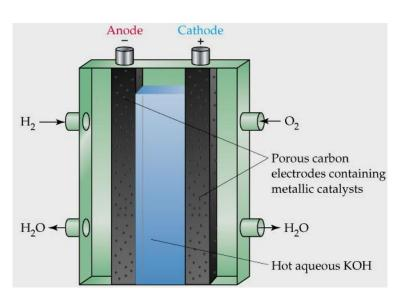


DIAGRAM and CHEMISTRY

 A fuel cell consists of two electrodes consisting of a negative electrode (or anode) and a positive electrode (or cathode) which are sandwiched around an electrolyte (conducting

salt/acid/alkali solution of free ions).

- Hydrogen is fed to the (+) anode, and oxygen is fed to the (-) cathode.
- The platinum catalyst activates the hydrogen atoms/molecules to separate into protons (H<sup>+</sup>) and electrons (e<sup>-</sup>), which take different paths to the (+) cathode.
  - The electrons go through an external circuit, creating a flow of electricity eg to light a bulb.
  - The protons migrate through the electrolyte and pass through the semi-permeable membrane to the cathode, where they reunite with oxygen and the electrons to produce water.
- Each cell only produces a small voltage (0.4V?) so many cells can be put

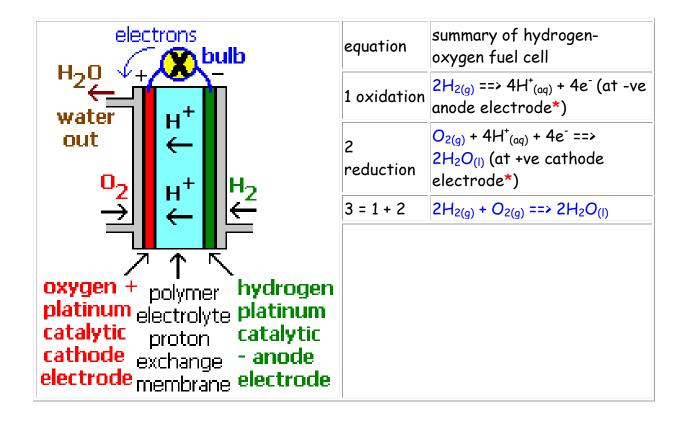




together in series to give a bigger working voltage.

#### • Note on reverse action:

- If there is spare electricity from another source available, you can run the fuel cell in reverse and electrolyse the water to make hydrogen and oxygen (acting as an electrolyser).
- The two gases are stored, and when electricity or heat needed, the fuel cell can then be re-run using the stored gaseous fuel.
- this is called a regenerative fuel cell system.
- You can use solar energy from external panels on the space shuttle to do this, and use the fuel when in the 'darkness of night'.



## DONE

